

# The Need for Internet Protocol Security in Data Communication

# Dr. Umoh. Mfreke E., Thursday Sunday D.

Department of Computer Science, Akwa Ibom State, Ikot Osurua, Ikot Ekpene, Nigeria

\*\*\*\_\_\_\_\_

**Abstract:** In the 21stt century with the rapid development in technology, many organizations depend on ICT for reliability and security of information to increase their performance and productivity. Internet Protocol Security (IPsec) is a suite of protocols and services that provide security for IP networks. It is a widely used virtual private network (VPN) technology. Early TCP/IP development did very little for ensuring the security of communication between peering devices. As networks evolved so did the need for greater protection of the data transmitted. IP packets lack effective security mechanisms and may be forged, stolen, or tampered with when being transmitted on an insecure public network, such as the Internet. Solutions for data protection were developed from which IPSec emerged as security architecture for the implementations of data confidentiality, integrity and availability. This paper is designed to give one the knowledge and skills to identify, mitigate and prevent malicious intrusion from the internet and guard against attackers.

Keywords: Internet Protocol, Internet security, Virtual Private Network, Packets.

#### Introduction

In computing, Internet Protocol Security (IPsec) is a secure network protocol suite that authenticates and encrypts the packets of data to provide secure encrypted communication between two computers over an Internet Protocol network. It is used in virtual private networks (VPNs).

IPsec includes protocols for establishing mutual authentication between agents at the beginning of a session and negotiation of cryptographic keys to use during the session. IPsec can protect data flows between a pair of hosts (*host-to-host*), between a pair of security gateways (*network-to-network*), or between a security gateway and a host (*network-to-host*). IPsec uses cryptographic security services to protect communications over Internet Protocol (IP) networks. It supports network-level peer authentication, data origin authentication, data integrity, and data confidentiality (encryption), and replay protection. Ken S., Atkinson (1998).

The initial IPv4 suite was developed with few security provisions. As a part of the IPv4 enhancement, IPsec is a layer 3 Open System Interconnect (OSI) model or internet layer end-to-end security scheme. In contrast, while some other Internet security systems in widespread use operate above layer 3, such as Transport Layer Security (TLS) that operates above the Transport Layer and Secure Shell (SSH) that operates at the Application layer, IPsec can automatically secure applications at the IP layer.

# History

Starting in the early 1970s, the Advanced Research Projects Agency sponsored a series of experimental ARPANET encryption devices, at first for native ARPANET packet encryption and subsequently for TCP/IP packet encryption; some of these were certified and fielded. From 1986 to 1991, the NSA sponsored the development of security protocols for the Internet under its Secure Data Network Systems (SDNS) program. (*doi:10.1109/ACCT.2012.64. S2CID 16526652*).

<sup>© 2022,</sup> IJHCS | Research Parks Publishing (IDEAS Lab) www.researchparks.org | Page 1

RESEARCH



https://journals.researchparks.org/index.php/IJHCS e-ISSN: 2615-8159 | p-ISSN: 2615-1898 Volume: 04 Issue: 9 | Sep 2022

This brought together various vendors including Motorola who produced a network encryption device in 1988. The work was openly published from about 1988 by NIST and, of these, Security Protocol at Layer 3 (SP3) would eventually morph into the ISO standard Network Layer Security Protocol (NLSP).Gilmore, John (2014). From 1992 to 1995, various groups conducted research into IP-layer encryption. In 1992, the US Naval Research Laboratory (NRL) began the Simple Internet Protocol Plus (SIPP) project to research and implement IP encryption. In 1993, at Columbia University and AT&T Bell Labs, John Ioannidis and others researched the software experimental Software IP Encryption Protocol (swIPe) on SunOS.

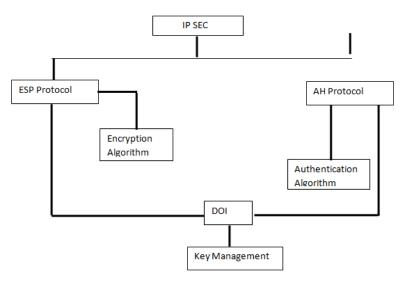
In 1993, Sponsored by Whitehouse internet service project, Wei Xu at Trusted Information Systems (TIS) further researched the Software IP Security Protocols and developed the hardware support for the triple DES Data Encryption Standard, which was coded in the BSD 4.1 kernel and supported both x86 and SUNOS architectures. By December 1994, TIS released their DARPA-sponsored open-source Gauntlet Firewall product with the integrated 3DES hardware encryption at over T1 speeds. It was the first-time using IPSec VPN connections between the east and west coast of the States, known as the first commercial IPSec VPN product.

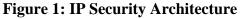
Under NRL's DARPA-funded research effort, NRL developed the IETF standards-track specifications (RFC 1825 through RFC 1827) for IPsec, which was coded in the BSD 4.4 kernel and supported both x86 and SPARC CPU architectures. NRL's IPsec implementation was described in their paper in the 1996 USENIX Conference Proceedings.

"https://www.usenix.org/legacy/publications/library/proceedings/sd96/atkinson.html" NRL's open-source IPsec implementation was made available online by MIT and became the basis for most initial commercial implementations. "http://web.mit.edu/network/isakmp/"

The Internet Engineering Task Force (IETF) formed the IP Security Working Group in 1992 to standardize openly specified security extensions to IP, called IPsec. Seo, K., Kent, S. (2005). In 1995, the working group organized a few of the workshops with members from the five companies (TIS, CISCO, FTP, Checkpoint, etc.). During the IPSec workshops, the NRL's standards and Cisco and TIS' software are standardized as the public references, published as RFC-1825 through RFC-1827.

# **Security Architecture**





© 2022, IJHCS | Research Parks Publishing (IDEAS Lab) www.researchparks.org | Page 2

**INTERNATIONAL JOURNAL OF HUMAN COMPUTING STUDIES** 



# https://journals.researchparks.org/index.php/IJHCS e-ISSN: 2615-8159 | p-ISSN: 2615-1898 Volume: 04 Issue: 9 | Sep 2022

The IPsec is an open standard as a part of the IPv4 suite. IPsec uses the following protocols to perform various functions: Hoffman, P. (2005). Authentication Headers (AH) provides connectionless data integrity and data origin authentication for IP datagrams and provides protection against replay attacks.

Encapsulating Security Payloads (ESP) provides confidentiality, connectionless data integrity, data origin authentication, an anti-replay service (a form of partial sequence integrity), and limited traffic-flow confidentiality. Kent. S., Atkinson R. (1998).

Internet Security Association and Key Management Protocol (ISAKMP) provides a framework for authentication and key exchange, with actual authenticated keying material provided either by manual configuration with pre-shared keys, Internet Key Exchange (IKE and IKEv2), Kerberized Internet Negotiation of Keys (KINK), or IPSECKEY DNS records. Harkins, D., Carrel, D. (1998). The purpose is to generate the Security Associations (SA) with the bundle of algorithms and parameters necessary for AH and/or ESP operations.

# **Authentication Header**

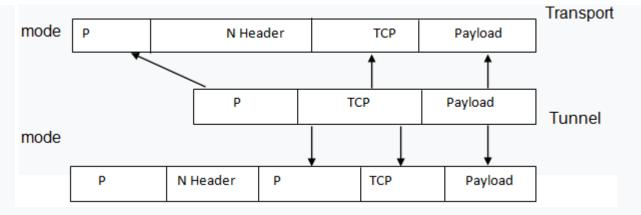


Figure 2: Usage of IPsec Authentication Header format in Tunnel and Transport modes

The Security Authentication Header (AH) was developed at the US Naval Research Laboratory in the early 1990s and is derived in part from previous IETF standards' work for authentication of the Simple Network Management Protocol (SNMP) version 2. Authentication Header (AH) is a member of the IPsec protocol suite. AH ensures connectionless integrity by using a hash function and a secret shared key in the AH algorithm. AH also guarantees the data origin by authenticating IP packets. Optionally a sequence number can protect the IPsec packet's contents against replay attacks, using the sliding window technique and discarding old packets. Peter, W. (2001).

In IPv4, AH prevents option-insertion attacks. In IPv6, AH protects both against header insertion attacks and option insertion attacks. In IPv4, the AH protects the IP payload and all header fields of an IP datagram except for mutable fields (i.e. those that might be altered in transit), and also IP options such as the IP Security Option (RFC 1108). Mutable (and therefore unauthenticated) IPv4 header fields are DSCP/ToS, ECN, Flags, Fragment Offset, TTL and Header Checksum.

Original IP Header	ТСР	Data

# **Figure 3: Ipv4 AH Formats**

© 2022, IJHCS | Research Parks Publishing (IDEAS Lab) www.researchparks.org | Page 3

RESEARCH

https://journals.researchparks.org/index.php/IJHCS e-ISSN: 2615-8159 | p-ISSN: 2615-1898 Volume: 04 Issue: 9 | Sep 2022

In IPv6, the AH protects most of the IPv6 base header, AH itself, non-mutable extension headers after the AH, and the IP payload. Protection for the IPv6 header excludes the mutable fields: DSCP, ECN, Flow Label, and Hop Limit. Kent. S. (2005). AH operates directly on top of IP, using IP protocol number 51.

The following AH packet structure shows how an AH packet is constructed and interpreted:

8	16	31	
Payload Length	Reserved		
Security parameter Index (	SPI)		
Sequence Number (SN)			
Authentication Data (Integ	grity, Checksum)		
	Security parameter Index ( Sequence Number (SN)	Payload Length Reserved Security parameter Index (SPI)	Payload Length     Reserved       Security parameter Index (SPI)     Sequence Number (SN)

# **Figure 4: AH Format**

# *Next Header* (8 bits)

Type of the next header, indicating what upper-layer protocol was protected. The value is taken from the list of IP protocol numbers.

# Payload Len (8 bits)

The length of this *Authentication Header* in 4-octet units, minus 2. For example, an AH value of 4 equals  $3\times(32$ -bit fixed-length AH fields) +  $3\times(32$ -bit ICV fields) - 2 and thus an AH value of 4 means 24 octets. Although the size is measured in 4-octet units, the length of this header needs to be a multiple of 8 octets if carried in an IPv6 packet. This restriction does not apply to an *Authentication Header* carried in an IPv4 packet.

# Reserved (16 bits)

Reserved for future use (all zeroes until then).

# Security Parameters Index (32 bits)

Arbitrary value which is used (together with the destination IP address) to identify the security association of the receiving party.

# Sequence Number (32 bits)

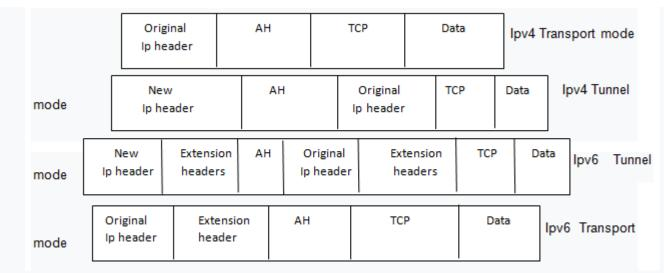
A monotonic strictly increasing sequence number (incremented by 1 for every packet sent) to prevent replay attacks. When replay detection is enabled, sequence numbers are never reused, because a new security association must be renegotiated before an attempt to increment the sequence number beyond its maximum value.

# Integrity Check Value (multiple of 32 bits)

Variable length check value. It may contain padding to align the field to an 8-octet boundary for IPv6, or a 4-octet boundary for IPv4.



# **Encapsulating Security Payload**



### Figure 5: Usage of IPsec Encapsulating Security Payload (ESP) in Tunnel and Transport modes.

The IP Encapsulating Security Payload (ESP) was developed at the Naval Research Laboratory starting in 1992 as part of a DARPA-sponsored research project, and was openly published by IETF SIPP. Deering, Steve E. (1993). Working Group drafted in December 1993 as a security extension for SIPP. This ESP was originally derived from the US Department of Defense SP3D protocol, rather than being derived from the ISO Network-Layer Security Protocol (NLSP). The SP3D protocol specification was published by NIST in the late 1980s, but designed by the Secure Data Network System project of the US Department of Defense. Encapsulating Security Payload (ESP) is a member of the IPsec protocol suite. It provides source authentication, data origin authenticity through integrity through hash functions IP packets. and confidentiality through encryption protection for ESP also supports encryption-only and authentication-only configurations, but using encryption without authentication is strongly discouraged because it is insecure. Degabrielle, J. Paterson, K. (2007). Unlike Authentication Header (AH), ESP in transport mode does not provide integrity and authentication for the entire IP packet. However, in Tunnel Mode, where the entire original IP packet is encapsulated with a new packet header added, ESP protection is afforded to the whole inner IP packet (including the inner header) while the outer header (including any outer IPv4 options or IPv6 extension headers) remains unprotected. ESP operates directly on top of IP, using IP protocol number 50.

#### Security Parameters Index (32 bits)

Arbitrary value used (together with the destination IP address) to identify the security association of the receiving party.

# Sequence Number (32 bits)

A monotonically increasing sequence number (incremented by 1 for every packet sent) to protect against replay attacks. There is a separate counter kept for every security association.

# Payload data (variable)

The protected contents of the original IP packet, including any data used to protect the contents (e.g. an Initialisation Vector for the cryptographic algorithm). The type of content that was protected is indicated by the *Next Header* field.

© 2022, IJHCS | Research Parks Publishing (IDEAS Lab) www.researchparks.org | Page 5



### *Padding* (0-255 octets)

Padding for encryption, to extend the payload data to a size that fits the encryption's cipher block size, and to align the next field.

### Pad Length (8 bits)

Size of the padding (in octets).

#### Next Header (8 bits)

Type of the next header. The value is taken from the list of IP protocol numbers.

#### Integrity Check Value (multiple of 32 bits)

Variable length check value. It may contain padding to align the field to an 8-octet boundary for IPv6, or a 4-octet boundary for IPv4.

#### Security association

The IPsec protocols use a security association, where the communicating parties establish shared security attributes such as algorithms and keys. As such IPsec provides a range of options once it has been determined whether AH or ESP is used. Before exchanging data the two hosts agree on which algorithm is used to encrypt the IP packet, for example DES or IDEA, and which hash function is used to ensure the integrity of the data, such as MD5 or SHA. These parameters are agreed for the particular session, for which a lifetime must be agreed and a session key. Peter W. (2001).

The algorithm for authentication is also agreed before the data transfer takes place and IPsec supports a range of methods. Authentication is possible through pre-shared key, where a symmetric key is already in the possession of both hosts, and the hosts send each other hashes of the shared key to prove that they are in possession of the same key. IPsec also supports public key encryption, where each host has a public and a private key, they exchange their public keys and each host sends the other a nonce encrypted with the other host's public key. Alternatively if both hosts hold a public key certificate from a certificate authority, this can be used for IPsec authentication.

The security associations of IPsec are established using the Internet Security Association and Key Management Protocol (ISAKMP). ISAKMP is implemented by manual configuration with pre-shared secrets, Internet Key Exchange (IKE and IKEv2), Kerberized Internet Negotiation of Keys (KINK), and the use of IPSECKEY DNS records. Thomas, M. (2001). RFC 5386 defines Better-Than-Nothing Security (BTNS) as an unauthenticated mode of IPsec using an extended IKE protocol. C. Meadows, C. Cremers, and others have used Formal Methods to identify various anomalies which exist in IKEv1 and also in IKEv2. Cremers, C. (2011).

In order to decide what protection is to be provided for an outgoing packet, IPsec uses the Security Parameter Index (SPI), an index to the security association database (SADB), along with the destination address in a packet header, which together uniquely identifies a security association for that packet. A similar procedure is performed for an incoming packet, where IPsec gathers decryption and verification keys from the security association database.

For IP multicast a security association is provided for the group, and is duplicated across all authorized receivers of the group. There may be more than one security association for a group, using different SPIs, thereby allowing multiple levels and sets of security within a group. Indeed, each sender can have multiple security associations, allowing authentication, since a receiver can only know that someone knowing the keys

<sup>© 2022,</sup> IJHCS | Research Parks Publishing (IDEAS Lab) www.researchparks.org | Page 6

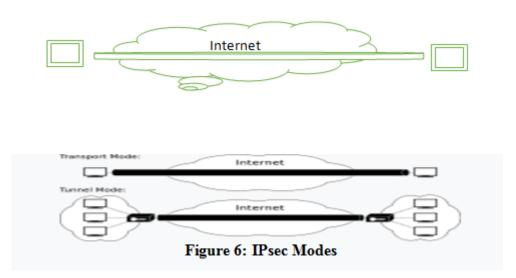


sent the data. Note that the relevant standard does not describe how the association is chosen and duplicated across the group; it is assumed that a responsible party will have made the choice.

#### Modes of operation

The IPsec protocols AH and ESP can be implemented in a host-to-host transport mode, as well as in a network tunneling mode.

#### Transport mode



# Transport mode

In transport mode, only the payload of the IP packet is usually encrypted or authenticated. The routing is intact, since the IP header is neither modified nor encrypted; however, when the authentication header is used, the IP addresses cannot be modified by network address translation, as this always invalidates the hash value. The transport and application layers are always secured by a hash, so they cannot be modified in any way, for example by translating the port numbers.

A means to encapsulate IPsec messages for NAT traversal has been defined by RFC documents describing the NAT-T mechanism.

#### Tunnel mode

In tunnel mode, the entire IP packet is encrypted and authenticated. It is then encapsulated into a new IP packet with a new IP header. Tunnel mode is used to create virtual private networks for network-to-network communications (e.g. between routers to link sites), host-to-network communications (e.g. remote user access) and host-to-host communications (e.g. private chat).

Tunnel mode supports NAT traversal. Williams, S., Stallings, W. (2006).

# Algotithms

#### Symmetric encryption algorithms

Cryptographic algorithms defined for use with IPsec include:

> HMAC-SHA1/SHA2 for integrity protection and authenticity.

© 2022, IJHCS | Research Parks Publishing (IDEAS Lab) www.researchparks.org | Page 7

**INTERNATIONAL JOURNAL OF HUMAN COMPUTING STUDIES** 



https://journals.researchparks.org/index.php/IJHCS e-ISSN: 2615-8159 | p-ISSN: 2615-1898 Volume: 04 Issue: 9 | Sep 2022

- TripleDES-CBC for confidentiality
- > AES-CBC and AES-CTR for confidentiality.
- > AES-GCM and ChaCha20-Poly1305 providing confidentiality and authentication together efficiently.

# Key exchange algorithms

- Diffie–Hellman (RFC 3526)
- ► ECDH (RFC 4753)

# Authentication algorithms

- ≻ RSA
- ➢ ECDSA (RFC 4754)
- > PSK (RFC 6617)

# Implementations

The IPsec can be implemented in the IP stack of an operating system, which requires modification of the source code. This method of implementation is done for hosts and security gateways. Various IPsec capable IP stacks are available from companies, such as HP or IBM.<sup>[34]</sup> An alternative is so called bump-in-the-stack (BITS) implementation, where the operating system source code does not have to be modified. Here IPsec is installed between the IP stack and the network drivers. This way operating systems can be retrofitted with IPsec. This method of implementation is also used for both hosts and gateways. However, when retrofitting IPsec the encapsulation of IP packets may cause problems for the automatic path MTU discovery, where the maximum transmission unit (MTU) size on the network path between two IP hosts is established. If a host or gateway has a separate cryptoprocessor, which is common in the military and can also be found in commercial systems, a so-called bump-in-the-wire (BITW) implementation of IPsec is possible. Peter W. (2001)

When IPsec is implemented in the kernel, the key management and ISAKMP/IKE negotiation is carried out from user space. The NRL-developed and openly specified "PF\_KEY Key Management API, Version 2" is often used to enable the application-space key management application to update the IPsec Security Associations stored within the kernel-space IPsec implementation. Existing IPsec implementations usually include ESP, AH, and IKE version 2. Existing IPsec implementations on UNIX-like operating systems, for example, Solaris or Linux, usually include PF\_KEY version 2. Dan. M., Bao P., Crag, M. (1998).

Embedded IPsec can be used to ensure the secure communication among applications running over constrained resource systems with a small overhead. Hamad, M., Prevelakis, V. (2015)

# Standard Status

IPsec was developed in conjunction with IPv6 and was originally required to be supported by all standardscompliant implementations of IPv6 before RFC 6434 made it only a recommendation. IPsec is also optional for IPv4 implementations. IPsec is most commonly used to secure IPv4 traffic

IPsec protocols were originally defined in RFC 1825 through RFC 1829, which were published in 1995. In 1998, these documents were superseded by RFC 2401 and RFC 2412 with a few incompatible engineering details, although they were conceptually identical. In addition, a mutual authentication and key exchange protocol Internet Key Exchange (IKE) was defined to create and manage security associations. In December 2005, new standards were defined in RFC 4301 and RFC 4309 which are largely a superset of the previous

<sup>© 2022,</sup> IJHCS | Research Parks Publishing (IDEAS Lab) www.researchparks.org | Page 8



editions with a second version of the Internet Key Exchange standard IKEv2. These third-generation documents standardized the abbreviation of IPsec to uppercase "IP" and lowercase "sec". "ESP" generally refers to RFC 4303, which is the most recent version of the specification.

Since mid-2008, an IPsec Maintenance and Extensions (ipsecme) working group is active at the IETF.

### Alleged NSA interference

In 2013, as part of Snowden leaks, it was revealed that the US National Security Agency had been actively working to "Insert vulnerabilities into commercial encryption systems, IT systems, networks, and endpoint communications devices used by targets" as part of the Bullrun program. There are allegations that IPsec was a targeted encryption system.

The OpenBSD IPsec stack came later on and also was widely copied. In a letter which OpenBSD lead developer Theo de Raadt received on 11 Dec 2010 from Gregory Perry, it is alleged that Jason Wright and others, working for the FBI, inserted "a number of backdoors and side channel key leaking mechanisms" into the OpenBSD crypto code. In the forwarded email from 2010, Theo de Raadt did not at first express an official position on the validity of the claims, apart from the implicit endorsement from forwarding the email. Jason Wright's response to the allegations: "Every urban legend is made more real by the inclusion of real names, dates, and times. Gregory Perry's email falls into this category. ... I will state clearly that I did not add backdoors to the OpenBSD operating system or the OpenBSD crypto framework (OCF)." Some days later, de Raadt commented that "I believe that NETSEC was probably contracted to write backdoors as alleged. ... If those were written, I don't believe they made it into our tree." This was published before the Snowden leaks.

An alternative explanation put forward by the authors of the Logjam attack suggests that the NSA compromised IPsec VPNs by undermining the Diffie-Hellman algorithm used in the key exchange. In their paper they allege the NSA specially built a computing cluster to precompute multiplicative subgroups for specific primes and generators, such as for the second Oakley group defined in RFC 2409. As of May 2015, 90% of addressable IPsec VPNs supported the second Oakley group as part of IKE. If an organization were to precompute this group, they could derive the keys being exchanged and decrypt traffic without inserting any software backdoors.

Godwin D. (2016). A second alternative explanation that was put forward was that the Equation Group used zero-day exploits against several manufacturers' VPN equipment which were validated by Kaspersky Lab as being tied to the Equation Group and validated by those manufacturers as being real exploits, some of which were zero-day exploits at the time of their exposure. The Cisco PIX and ASA firewalls had vulnerabilities that were used for wiretapping by the NSA Thompson, I. (2016).

Furthermore, IPsec VPNs using "Aggressive Mode" settings send a hash of the PSK in the clear. This can be and apparently is targeted by the NSA using offline dictionary attacks. https://weakdh.org/imperfect-forward-secrecy-ccs15.pdf

#### Conclusion

Internet protocol is a set of protocols developed by IETF to secure exchange of packets at IP layer. IPSEC is a framework of open standards for ensuring private secure, communications over internet protocol networks using cryptographic security services. IPSEC operates in two modes, the transport mode and the tunnel mode protocols. IPSEC supports network- level peer authentication, data origin authentication, data integrity, adata confidentiality and replay protection.

<sup>© 2022,</sup> IJHCS | Research Parks Publishing (IDEAS Lab) www.researchparks.org | Page 9



# References

- 1. Bellovin, Steven M. (1996). "Problem Areas for the IP Security Protocols" (PostScript). Proceedings of the Sixth Usenix Unix Security Symposium. San Jose, CA. pp. 1–16. Retrieved 2007-07-09.
- 2. Cremers, C. (2011) Key Exchange in IPsec Revisited: Formal Analysis of IKEv1 and IKEv2, ESORICS 2011, published by Springer: "https://link.springer.com/chapter/10.1007/978-3-642-23822-2\_18"
- 3. Dan M., Bao P., & Craig M.(July 1998) RFC 2367, *PF\_KEYv2 Key Management API, Deering, Steve E.* (1993). "Draft SIPP Specification". IETF: 21.
- 4. Degabriele, J., Paterson, K. (2007). "Attacking the IPsec Standards in Encryption-only Configurations" (PDF). IEEE Symposium on Security and Privacy, IEEE Computer Society. Oakland, CA. pp. 335–349. Retrieved 2007-08-13.
- 5. Gilmore, John. "Network Encryption history and patents". Archived from the original on 2014-09-03. Retrieved 2014-02-18.
- 6. Goodin, Dan (2016). "Confirmed: hacking tool leak came from "omnipotent" NSA-tied group". Ars Technica. Retrieved August 19, 2016.
- 7. Hamad, Mohammad; Prevelakis, Vassilis (2015). Implementation and performance evaluation of embedded IPsec in microkernel OS. 2015 World Symposium on Computer Networks and Information Security (WSCNIS). IEEE. doi:10.1109/wscnis.2015.7368294. ISBN 9781479999064. S2CID 16935000.
- 8. Harkins, D.; Carrel, D. (1998). The Internet Key Exchange (IKE). IETF. doi:10.17487/RFC2409. RFC 2409.
- 9. Hoffman, P. (2005). Cryptographic Suites for IPsec. IETF. doi:10.17487/RFC4308. RFC 4308.
- 10. http://web.mit.edu/network/isakmp/"
- 11. "https://www.usenix.org/legacy/publications/library/proceedings/sd96/atkinson.html"
- 12. "Implementation of IPSec Protocol IEEE Conference Publication". doi:10.1109/ACCT.2012.64. S2CID 16526652.
- 13. Kent, S. (December 2005). IP Authentication Header. IETF. doi:10.17487/RFC4302. RFC 4302
- 14. Kent, S.; Atkinson, R. (November 1998). IP Encapsulating Security Payload (ESP). IETF. doi:10.17487/RFC2406. RFC 2406.
- 15. Peter Willis (2001). Carrier-Scale IP Networks: Designing and Operating Internet Networks. IET. p. 271. ISBN 9780852969823.
- 16. Peter Willis (2001). Carrier-Scale IP Networks: Designing and Operating Internet Networks. IET. p. 267. ISBN 9780852969823.
- 17. RFC 6434, "IPv6 Node Requirements", E. Jankiewicz, J. Loughney, T. Narten (December 2011)
- 18. Seo, K., Kent, S. (2005). "RFC4301: Security Architecture for the Internet Protocol". Network Working Group of the IETF: 4. The spelling "IPsec" is preferred and used throughout this and all related IPsec standards. All other capitalizations of IPsec [...] are deprecated.
- 19. Thayer, R.; Doraswamy, N.; Glenn, R. (1998). IP Security Document Roadmap. IETF. doi:10.17487/RFC2411. RFC 2411.

<sup>© 2022,</sup> IJHCS | Research Parks Publishing (IDEAS Lab) www.researchparks.org | Page 10



# **INTERNATIONAL JOURNAL OF HUMAN COMPUTING STUDIES**

https://journals.researchparks.org/index.php/IJHCS e-ISSN: 2615-8159 | p-ISSN: 2615-1898 Volume: 04 Issue: 9 | Sep 2022

- 20. Thomas, M. (2001). Requirements for Kerberized Internet Negotiation of Keys. doi:10.17487/RFC3129. RFC 3129.
- 21. Thomson, I. (2016). "Cisco confirms two of the Shadow Brokers' 'NSA' vulns are real". The Register. Retrieved September 16, 2016.
- 22. W. Richard Stevens, TCP/IP Illustrated, Volume 1: The Protocols, Addison Wesley, 1994, ISBN 0-201-63346-9.
- William, S., & Stallings, W. (2006). Cryptography and Network Security, 4/E. Pearson Education India. p. 492-493



© 2022, IJHCS | Research Parks Publishing (IDEAS Lab) www.researchparks.org | Page 11